

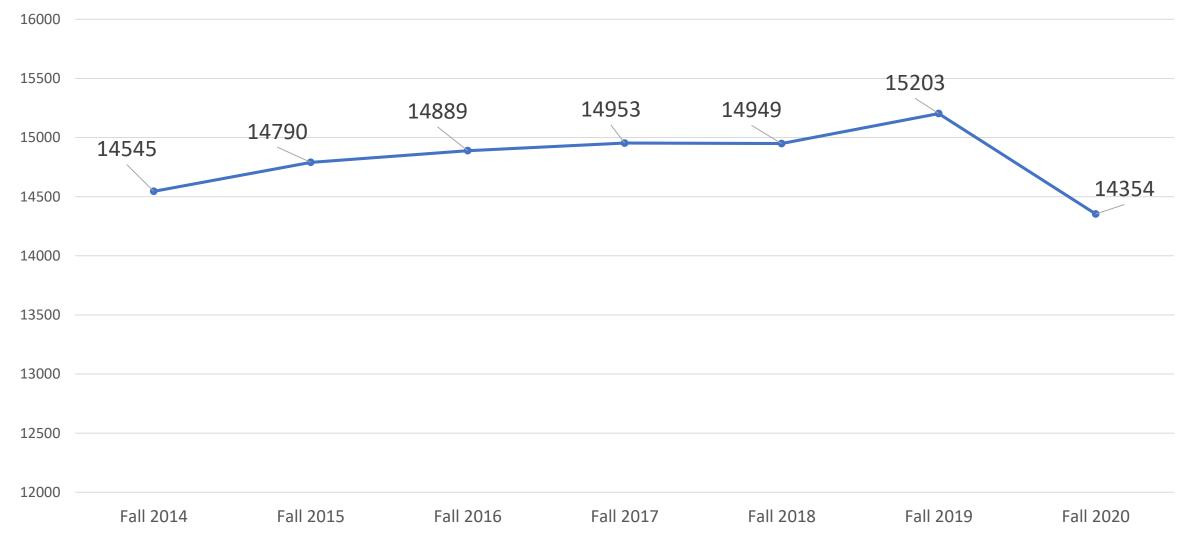
# 2020 – 2021 School Year Updates

- Enrollment
- Attendance
- GPA
- Students Returning in Hybrid
- Technology
- PPE

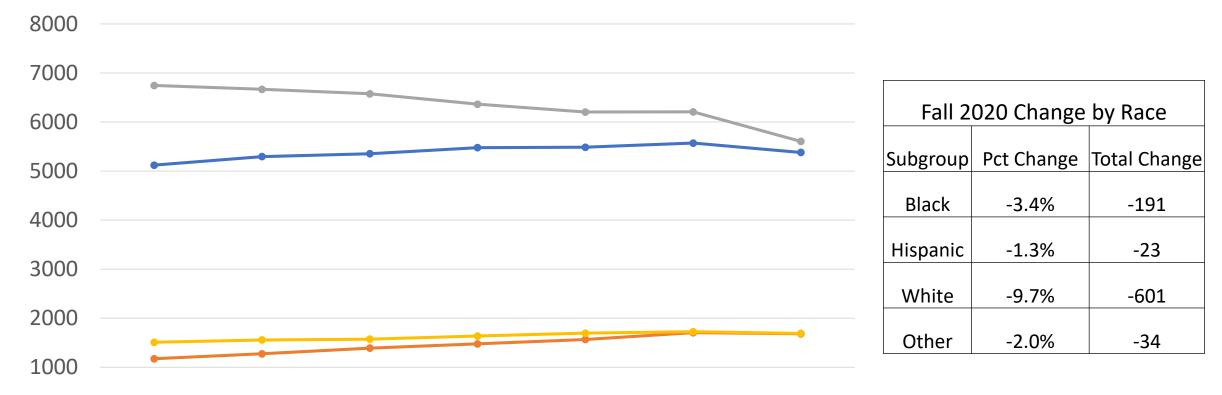
Superintendent's Report Board of Education Meeting Feb. 9, 2021

### Fall 2020 Enrollment, All Students

Enrollment in Wicomico County Public Schools

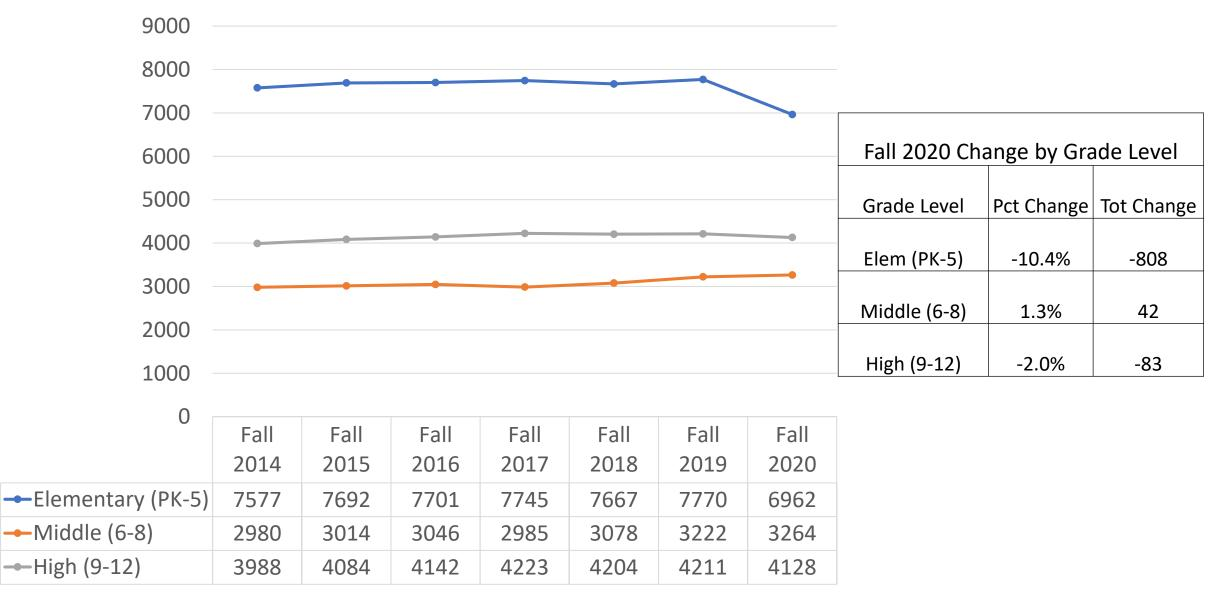


### Fall 2020 Enrollment, by Race/Ethnicity



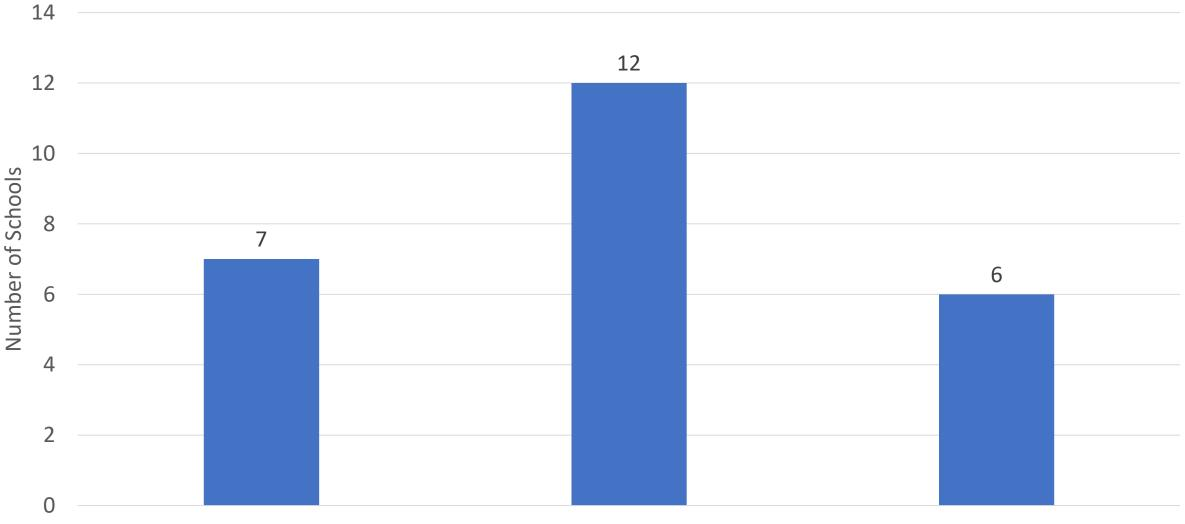
0	Fall 2014	Fall 2015	Fall 2016	Fall 2017	Fall 2018	Fall 2019	Fall 2020
-Black	5120	5295	5353	5478	5486	5570	5379
-Hispanic	1172	1273	1389	1476	1566	1704	1681
White	6744	6667	6575	6363	6203	6206	5605
Other	1509	1555	1572	1636	1694	1723	1689

### Fall 2020 Enrollment, by Grade Band

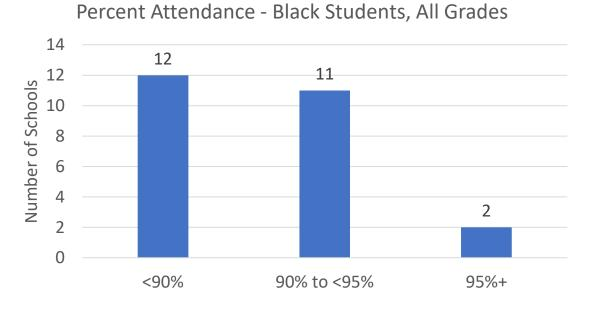


### 2020-21 YTD Percent Attendance, All Students

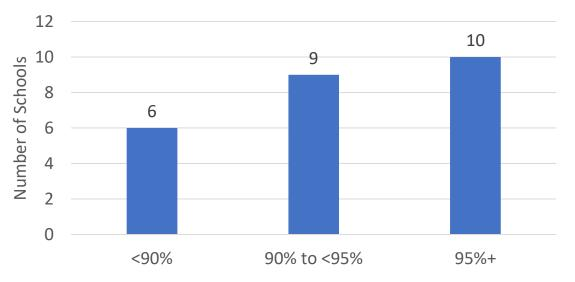
Percent Attendance - All Students, All Grades



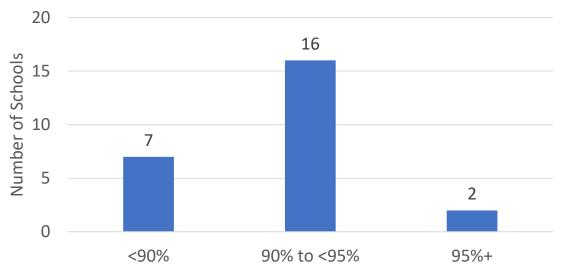
### YTD 2020-21 Attendance, by Race/Ethnicity



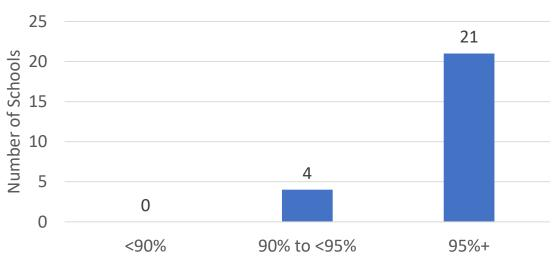
#### Percent Attendance - White Students, All Grades



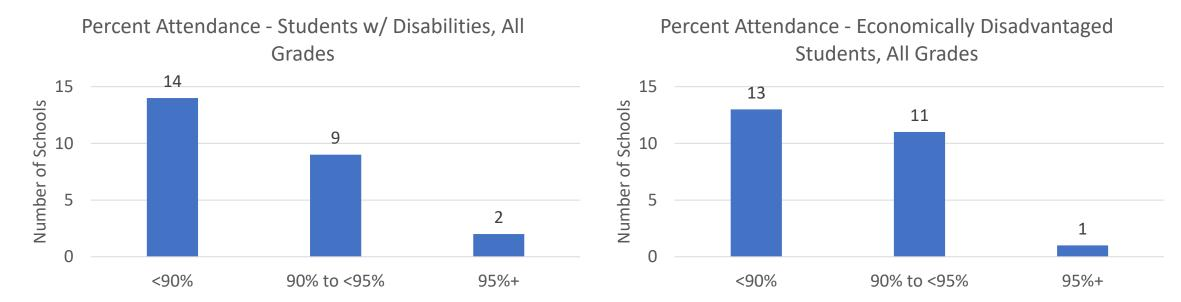
#### Percent Attendance - Hispanic Students, All Grades



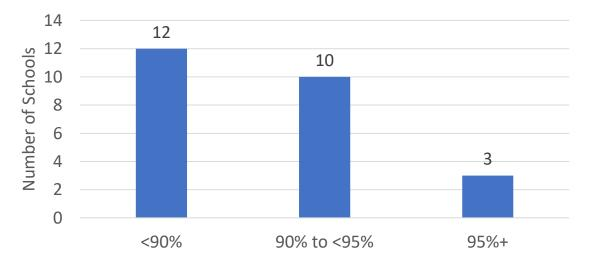
#### Percent Attendance - Asian Students, All Grades



### YTD 2020-21 Attendance, by Service Group



#### Percent Attendance - English Learners, All Grades



Term 1 GPA by Grade Level							
Grade	2018	2019	2020	2021			
1	3.01	3.06	3.00	2.72			
2	3.07	3.05	2.98	2.64			
3	2.84	2.74	2.86	2.31			
4	2.94	2.94	2.82	2.41			
5	3.03	3.09	3.08	2.19			
6	2.79	2.88	2.86	2.19			
7	2.80	2.86	2.86	2.23			
8	2.85	2.72	2.75	2.21			
9	2.60	2.64	2.44	2.08			
10	2.67	2.74	2.76	2.24			
11	2.88	2.85	2.85	2.54			
12	2.79	2.89	2.79	2.41			

Number of Students in Hybrid on 11/09/20						
School	Total					
Beaver Run Elementary	315					
Chipman Elementary	102					
Delmar Elementary	318					
Fruitland Primary	197					
Glen Avenue Elementary	163					
Northwestern Elementary	111					
Pemberton Elementary	156					
Pinehurst Elementary	99					
Prince St Elementary	324					
West Salisbury Elementary	178					
Westside Intermediate	47					
Westside Primary	76					
Willards Elementary	123					
All Schools	2209					

### Number of Students Planning to Return in Hybrid Format

School	Pre-K	K	1st	2nd	3rd	4th	5th	6th	7th	8th	9th	10th	11th	12th
BR	56	78	76	70										
Chip	17	30	44											
Del	42	98	92	85	97	77								
East					65	66	57							
FIS					54	52	53							
FPS	28	41	65	52										
Glen				61	31	32	41							
NSS					90	98	87							
NorthW	16	33	29	24	21	33	39							
Pemb	28	37	43	35	34	37	25							
Pine	22	41	32	42	25	24	36							
Prince	31	37	54	40	46	47	55							
WestS	35	48	47	46										
WIS				49	56	44	56							
WPS	22	34	56											
Willards	12	35	38	35	41									
Pitts						34	46	50	58	57				
BMS								105	83	114				
SMS								77	57	63				
WMS								81	75	72				
MMHS								33	38	27	34	28	35	23
JMB											132	96	141	125
PHS											147	105	102	99
Wi-Hi											82	83	77	84
	309	512	576	539	560	544	495	346	311	333	395	312	355	331



### Technology Provided to Students/Families/Staff



Dell 3190 Student Laptop Prek-5



**Dell 5410** 

Staff Laptop

Dell 3310 Student Laptop Gr 6-12

- >15,000 Student Laptops
- >3,000 Staff Laptops
- 2,500 iPads



Verizon Jetpack Students = 1,300 (Elementary & Secondary) Staff = 125 Students = 1,820
Staff = 125



Kajeet SmartSpot Students = 520 (Elementary)



AT&T Hotspot Student = 4 Tyaskin and Bivalve



Aver Live Streamer Web Cameras (Secondary)



Logitech MK540 Wireless Keyboard/Mouse



Hue-HD Web/Document Cameras (Elementary)



Sennheiser Headset

### **PPE (Personal Protective Equipment)**

- A substantial stock of PPE is on hand and readily available to staff members and students both in schools and in WCPS warehouse facilities.
- A work order system has been implemented to continually re-order and replenish PPE stock in schools.
- PPE classroom kits (disinfectant, hand sanitizer, sanitizing wipes, desk cleaning system) have been provided for every classroom. School administrators have received a stock of additional masks, gloves, and supplies of PPE.
- School building service managers are working with administrators to maintain PPE supply levels and submit work orders for them to be restocked.

Touchless hand sanitizer stations have been installed in all schools and school system buildings at the main entrances to buildings and cafeterias.



### Examples of Available PPE

Personal Protective Equipment (PPE)	Quantity Distributed to Schools	Quantity Currently In-stock
Face Shields	1,849	8,450
Face Masks	85,846	243,566
Sanitizing Wipes (packs)	2,984	12,981
Hand Sanitizer (16 oz)	11,120	11,611
Spray Disinfectant	2,811	9,929

## Ventilation

- Maximum fresh air intake and air circulation occur for each HVAC system.
- Maximum air circulation is scheduled every weekday between 6:00 AM and 6:00 PM.
- HVAC systems remain operational 24/7 regardless of building occupancy.
- All air handlers and heating/cooling coils have been thoroughly cleaned and are inspected by HVAC technicians quarterly.
- The highest filter rating is being used for each respective HVAC system.
- CDC and ASHRAE recommendations guide the preventative maintenance schedules for all HVAC systems.
- Air filters are changed quarterly.
- Portable air ionizers were purchased and installed in all health suites.